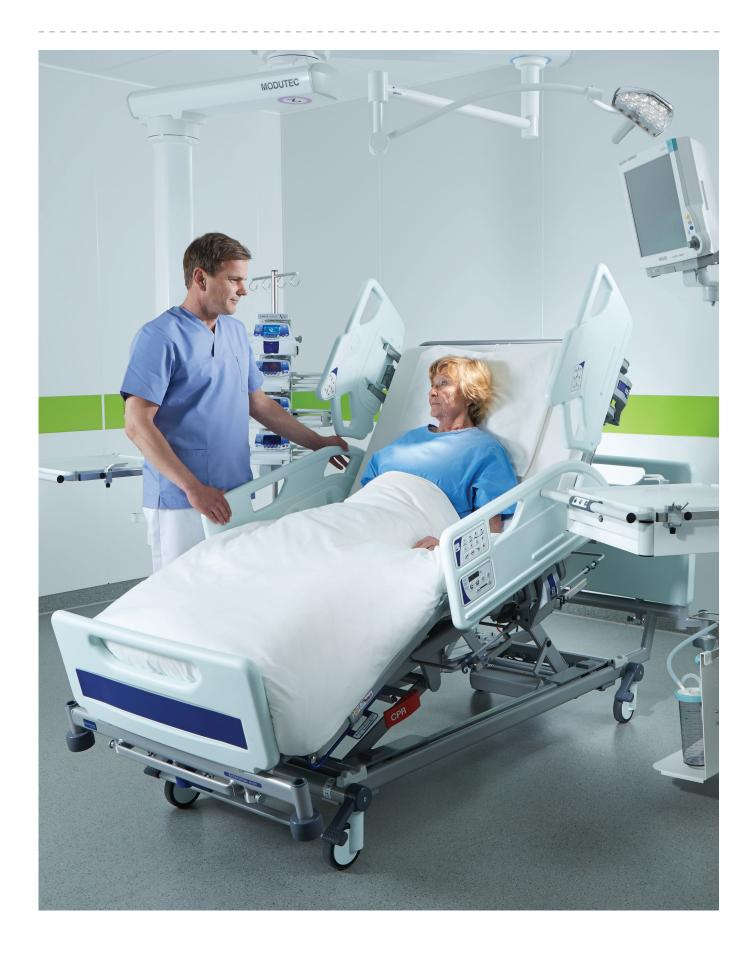
# Enterprise 9000 E9X **Clinical Focus**

# **ARJOHUNTLEIGH**

GETINGE GROUP





### Focus on Early Exercise and Mobilisation

Early mobilisation<sup>6, 7</sup> and exercise reduces the risk of VTE<sup>8</sup>, falls and pressure ulcer formation

Using the *Enterprise* 9000 E9X bed functionalities develop specific mobilisation and exercise plans with measurable outcomes considering the following:

### **Core elements:**


- Positioning semi recumbent at least 30°, up to 45° Head of Bed (HoB) dependant on skin assessment
- Regular position change
- Active and passive movements of limbs
- Orthostatic conditioning muscle stimulation

### Core stability:

- Strengthening and endurance training
- Truncal stability
- Static/dynamic sitting balance

#### **Mobilisation:**


- Lie to sit
- Sit to stand weight bearing
- Standing
- Transfer
- Ambulation



# **Focus on Upright Positioning**

Cardiac chair and upright positioning offers the following benefits: 9,10

Cardiopulmonary	▲ Lung Capacity	▲ PaO <sub>2</sub>
	▲ Lung Volumes	▲ Mobilisation of Secretions
	▲ Flow Rates	▼ Airway Resistance
	▲ Lung Expansion	▼ Work of Breathing
Cardiovascular	▲ Total Blood Volume	▼ Central Venous Pressure
	▼ Work of the Heart	▲ Blood Supply of Lower Limbs
	▼ Central Blood Volume	▼ Pulmonary Vascular Congestion
Musculoskeletal	▼ Muscle Atrophy	▼ Osteoporosis
	▼ Joint Contractures	▼ Muscle Blood Flow
Skin	▲ Peripheral Circulation	▼ Risk of Pressure Ulcer Formation
Gastrointestinal	▲ Gut Motility	▲ Appetite
	▲ Absorption of Nutrients	▼ Risk of Malnutrition
Urinary	▼ Stagnation of Urine	▲ Gravitational Drainage of Urine
	Risk of Infection	Risk of Renal Calculus Formation
Psychological	▼ Social Isolation	▼ Anxiety
	▼ Depression	▼ Disorientation/Delirium



### **Focus on Total Patient Management**

Integrated solutions to enhance the quality and efficiency of care

### Active Pressure Redistribution - Nimbus® Range<sup>11</sup>

- Supports prone positioning
- Reduce the risk of pressure ulcer formation
- Automatic mattress adjustment regarding the patient's weight, size and position
- Off loading using Wound Valve technology

### Microclimate Management - Skin IQ® 12, 13

- Mattress coverlet to be used in conjunction with a therapeutic surface
- Control skin moisture levels
- Regulate Temperature
- Reduce Shear

### Patient Positioning - Enterprise 9000 E9X and Nimbus Range

Combined prone and upright positioning can<sup>14</sup>:

- Reduce the risk of permanent lung damage whilst optimising postural drainage<sup>15</sup>
- Improve oxygenation by modifying the distribution of ventilation and perfusion<sup>16</sup>
- Reduce Ventilatory Associated Pneumonia (VAP)

### **Supporting Harm Free Care**

The new Enterprise® 9000 E9X high dependency/critical care bed incorporates advanced features which support patient positioning and safety, risk management, infection control, maintenance and ease of use.

The Enterprise 9000 E9X bed has integrated VariZone bed exit alarm, anti-entrapment system (AES), digital angle indicators and integrated weighing scales, focusing on key clinical needs common to the critical care environment, namely:

### **Early Exercise and Mobilisation**

Early mobilisation can reduce mechanical ventilation and the length of stay in a critical care unit<sup>1</sup>. The ArjoHuntleigh portfolio, from medical beds to patient handling can help support the carer to deliver Harm Free Care:

- Reduction in falls:
  - Use of the beds low height of 32cm, VariZone bed exit alarm, split safety sides and under bed lighting can assist the carer with patient mobilisation
- Reduction in pressure ulcer formation by considering:
  - Repositioning in bed
  - Pressure and Shear
  - Microclimate Management
  - Off loading
- Reduction in Venous Thromboembolism (VTE):
  - Using Intermittent Pneumatic Compression (IPC), mobilisation and exercise
- Reduction in staff injuries:
  - An active or passive lifter will help to support the carer to undertake early mobilisation
- Integrated weighing scales on the Enterprise 9000 E9X enables the carer to monitor the patient's weight

### **Upright Positioning**

Early patient mobilisation is key to achieving early patient discharge with a reduction in Ventilatory Associated Pneumonia (VAP) by considering<sup>2</sup>:

- Head of bed 30°- 45°
- Head of bed 30°-45°, legs in dependent position, 'Fowlers'/cardiac chair position
- Head of bed 65°, legs in dependent position, feet on floor or reverse Trendelenburg position
- Edge of bed, dynamic sitting balance
- Transfer to chair, tilt in space
- Weight bearing to stand

#### **Total Patient Management**

ArjoHuntleigh considers that maintaining and stimulating functional mobility is vital for quality care:

- The product portfolio matches specific mobility levels with the right combination of support and activation
- Promoting and maintaining mobility improves patients' quality of life and reduces strain on staff, thus creating a better working environment<sup>3</sup>

#### Harm Free Care<sup>4,5</sup> focuses on reducing the risk of:

- Pressure ulcer formation
- Falls
- Venous Thromboembolism (VTE)
- Catheter induced UTI

# Enterprise 9000 E9X

### **Clinical Focus**

#### **REFERENCES**

- 1. Pashikanti L, Von Ah D (2012) Impact of early mobilisation protocols on the medical surgical inpatient population: an integrated review of literature. Clin Nurse Spec 2012, March Apr 26 (2) 87 94.
- 2. Titsworth WL, et al (2012) The effect of increased mobility and morbidity in the neurointensive care unit. J Neurosurg 116:1379–1388, 2012.
- 3. Smith J (ed) (2011) The Guide to the Handling of People: A Systems Approach, 6th edn. Teddington: Back Care
- 4. Harm Free Care www.harmfreecare.org. Retrieved April, 2014.
- 5. Patient Safety First (2012) The How to Guide for Reducing Harm in Critical Care. www.patientsafetyfirst.nhs.uk. Retrieved April, 2014.
- Engel HJ, Needham DM, Morris PE, Gropper MA (2013) ICU early mobilisation: from recommendation to implementation at three medical centers. Critical Care Med 2013 Sept; 41 (9 Suppl 1) S 69 – 80.
- 7. McWilliams DJ, Pantelides KP (2008) Does Physiotherapy led early mobilisation affect length of stay on ICU. ACPRC Journal. 40; 5-11.
- Cohen AT, Tapson VF, Bergman J-F et al (2008) Venous thromboembolism and prophylaxis in the acute hospital setting (ENDORSE study): A multinational cross-sectional study. Lancet. 2008; 371: 387-394
- 9. Thomas P, Paratz J, Lipman J (2013) Seated and semi-recumbent positioning of the ventilated intensive care patient Effect on gas exchange, respiratory mechanics and hemodynamics (CritCare), Heart and Lung FCICM published on line 09 December 2013.
- 10. Dean E (1999) The effect of positioning and mobilisation on oxygen transport. Cited in Proyr JA, Webber BA (eds) (2008) Physiotherapy for Respiratory and Cardiac Problems, 2nd edition. London Churchill Livingstone, 121-36.
- 11. ArjoHuntleigh (2011) Clinical Evidence: Active Therapy Pressure Redistribution. The Science Behind Alternating Pressure Support Surfaces. Issue 2 (2011).
- 12. Clark M, Romanelli M, Reger SI, et al (2010) Microclimate in context. International review. Pressure ulcer prevention: pressure, shear, friction and microclimate in context. A consensus document. London: Wounds International, 2010.
- 13. Hong KZ, Vrzalik J (2011) Effective microclimate management via a powered coverlet using novel negative pressure-generated airflow. Presented at: The Clinical Symposium on Advances in Skin and Wound Care; September 9-12, 2011; National Harbor, MD.
- 14. Richard JCM, Lefebvre JC (2011) Positioning of patients with acute respiratory distress syndrome: combining prone and upright makes sense. Crit Care. 2011 15 (6): 1019 published on line December 15, 2011. Doi: 10.1186/cc10560 PMCID: PMC3388640
- 15. Guerin C, Reignier J, Richard J et al, (2013) on behalf of the PROSEVA Study Group, Prone Positioning, The New England Journal of Medicine, 368(23): 2159-2168.
- 16. Gattinoni L, Tognoni G, Pesenti A, Taccone P, Mascheroni D, Labarta V, Malacrida R, Di Giulio P, Fumagalli R, Pelosi P, et al (2001). Effect of prone positioning on the survival of patients with acute respiratory failure. New England Journal of Medicine; 345, (8): 568-57.

# ARJOHUNTLEIGH GETINGE GROUP

Only ArjoHuntleigh designed parts, which are designed specifically for the purpose, should be used on the equipment and products supplied by ArjoHuntleigh. As our policy is one of continuous development we reserve the right to modify designs and specifications without prior notice.

 $\ \, \mbox{@}$  and  $^{\mbox{\scriptsize TM}}$  are trademarks belonging to the ArjoHuntleigh group of companies.  $\mbox{@}$  ArjoHuntleigh, 2015

ArjoHuntleigh AB, Hans Michelsensgatan 10, SE-211 20 Malmö, Sweden Phone: +46 (0) 10 335 45 00

www.ArjoHuntleigh.co.uk

### **GETINGE GROUP**

Getinge Group is a leading global provider of products and systems that contribute to quality enhancement and cost efficiency within healthcare and life sciences. We operate under the three brands of ArjoHuntleigh, Getinge and Maquet. ArjoHuntleigh focuses on patient mobility and wound management solutions. Getinge provides solutions for infection control within healthcare and contamination prevention within life sciences. Maquet specialises in solutions, therapies and products for surgical interventions, interventional cardiology and intensive care.

ArjoHuntleigh UK - Head Office

ArjoHuntleigh House, Houghton Hall Business Park, Houghton Regis, Bedfordshire, LU5 5XF, United Kingdom

Phone: +44 (0) 8457 342000 Fax: +44 (0) 1582 745745 Private customer: 03457 342000 Email: sales.admin@ArjoHuntleigh.com ArjoHuntleigh UK - Service and Technical Centre

St Catherine Street, Gloucester, GL1 2SL, United Kingdom

Phone: +44 (0) 8456 114114 Service Fax: +44 (0) 1452 525207 Fax: +44 (0) 1582 745745 Private customers: 03456 114114 Email: ukservice@ArjoHuntleigh.com Email: sales.admin@ArjoHuntleigh.com AH155 7-14 Issue 2